# SOUTHERN REGIONAL LIBRARY FACILITY

I	MISSION STATEMENT	1
II	EXECUTIVE SUMMARY	2
III	SIGNIFICANT EVENTS AND ACCOMPLISHMENTS 2002/2003	3
	Processing Section	4
	Public Services Section	6
	Computing and Telecommunications	7
	Preseration Microfilming Service	9
	Conservation Laboratory	10
IV	GOALS AND STRATEGIES FOR 2003/2004	11
APP	ENDIX I: Organization Chart	13
APP	ENDIX II: SRLF Staff Personnel List 2002/2003	14
APP	ENDIX III: Deposits and Processing Statistics	16
	Items Received July 2002 thru June 2003	17
	Campus Commitment Rates in Volume Equivalents as of June 30, 2003	18
	Items Added By Campus July 2002 thru June 2003	19
	Items Added July 2000 thru June 2003	20
	Selected Statistics July 2002 thru June 2003: Processing Statistics	21
APP	ENDIX IV: Public Service Statistics	22
	Paging Requests July 2002 thru June 2003	23
	Paging Requests July 2000 thru June 2003	24
	Relais, Web Delivery, Ariel and Photocopy Statistics	25
SRL	F On-Site User Profile: July 2002 through June 2003	26

#### **MISSION STATEMENT**

ı

The Southern Regional Library Facility (SRLF) serves UC libraries and their users by:

providing compact storage, security and environmental protection for little used and rare library materials;

insuring access through accurate bibliographic information and location notes for these materials in on-line catalogs; and

rapidly retrieving materials when requested.

A knowledgeable and skilled staff provides these services using efficient and innovative technology.

#### II EXECUTIVE SUMMARY

The year 2002-2003 brought a permanent 1.7% cut to 19900 (state) funds. In addition, we received a 5% temporary cut that becomes permanent at the end of June, 2003. That cut was more than offset by Resource Sharing Funds provided by CDL to process material into the SRLF. The resource sharing funds allowed us to hire Library assistant II's from a temporary agency and provide overtime hours for serials experts from UCLA and SRLF. These funds made it possible for SRLF to process 309,000 items in the fiscal year (about one third more than our budget would allow). This volume allowed campuses to send almost everything they could prepare for storage during the year.

Temporary funds also came to the SRLF to begin work on a new initiative, Shared Collections. The program plan has CDL purchasing Elsevier and ACM electronic journals, with one paper copy coming to the SRLF for backup to the electronic version. This is the first step in a series of new approaches to UC collection management that will change the way the Regional Library Facilities are utilized by the UC system.

In public services, the volume of electronic delivery of articles direct to the user has overtaken paper, fax and electronic delivery to other libraries. Direct electronic delivery is a key improvement in services to users.

Preservation Microfilming is more and more "preservation reformatting" as digitizing collections becomes a highly sought after service.

As SRLF ends 2002-2003, we face a cut of approximately 5% of the permanent 19900 budget (for SRLF that is the equivalent of an LAV, an LAII, and some general assistance). The total permanent cut to the 19900 budget, from July 2001 through June 2003, is 6.7%. We also face the welcome, but daunting, prospect of migrating to a new integrated library system (Endeavor) with UCLA. The SRLF staff, to whom all credit for the success of this past year belongs, will continue to search for creative ways to provide services to the libraries and users who depend upon us.

#### III SIGNIFICANT EVENTS AND ACCOMPLISHMENTS 2002/2003

#### **DEPOSITS**

- New deposits: SRLF received 264,636 new deposits during the year. UCLA accounted for 66% of the deposits, with non-UCLA campuses making up the remaining 34%.
- Library moves: SRLF was contracted to move the UCLA Arts Library from soon-to-be renovated Dickson Art Center into temporary quarters at UCLA's Public Policy building.
- Shared Print Archive (Elsevier and ACM titles): SRLF participated in formulating procedures for the UC Shared Print Archive, to be stored at the SRLF. Print copies of Elsevier and ACM titles will be received and checked in at the UCLA and UCSD acquisitions/serials departments, and then routed to the SRLF. An anticipated 10,500 issues and supplemental materials will be received annually. The first deposits are not expected at SRLF until late summer or fall of 2003/2004.

#### PROCESSING SECTION

New items added in 2002/2003 totaled 295,520 and 13,860 items were reprocessed, for a grand total of 309,380 items added.

UCLA Libraries: 183,833		(59%)
UCLA Film and Television Archive:	17,187	(5%)
UCI: 13,815		(5%)
UCR: 2,899		(1%)
UCSD: 54,625		(18%)
UCSB: 23,161		(7%)
Items Reprocessed: 13,860		(5%)

We were able to sustain the high productivity rate that was accomplished in the previous year primarily with the continuation of an Overtime program utilizing SRLF and UCLA staff members.

Processing staff was augmented by the contract with Library Associates, a temporary staff agency, which provided 2 full time staff. Additional UCLA staff members joined the Overtime program this year, bringing the total UCLA overtime staff to eight. Five SRLF staff members also participated in the overtime program. Overtime efforts ended in May, 2003.

UCLA and Non-UCLA serials backlogs were eliminated, and the UCLA long-term monograph backlog was reduced by 48,980 volumes.

The UCSB Special Collections Circus Collection books, which had been backlogged for several years, were processed.

As time allowed, senior processors cleaned up problematic ORION2 records. These were primarily serials records. Much of the clean-up involved merging serial holdings and item records. During this fiscal year, 2,803 bibliographic and 4,901 holdings records were worked on in more than 750 hours of processors time.

Gap List Project: this project, which is supported by CDL Resource Sharing funds, was initiated to enhance the Melvyl database prior to Melvyl-T implementation. SRLF efforts went towards re-adding SRLF items that were lost from ORION1 records (pre-1999), and were lacking in SRLF's Melvyl holdings. By June 30<sup>th</sup> 11,293 items were reviewed with 10,796 restored online. A few very complex problem titles still remain to be resolved.

All datasheets from backlogged UCLA map deposits were processed.

Several years ago UC San Diego made a large deposit of the Census of India from 1961, 1971 and 1981. These items duplicated census volumes previously deposited by UCLA. The two campuses agreed that UCSD volumes could fill in any gaps in the UCLA holdings, and ownership would be transferred to UCLA for the fill in volumes. A project was begun years ago to identify the duplicate items and add the unique ones. The process was complicated because the two campuses had cataloged them differently. SRLF was to collaborate with UCLA cataloging to resolve differences in the records and to add items. This project was put on hold because of lack of available staff time in UCLA Cataloging and at the SRLF. This year, two UCLA cataloging staff participated in the SRLF Overtime program, and a portion of their time was spent on the Census project. Staff members edited bibliographic records and added 1,100 items, concluding this long standing project.

#### **PUBLIC SERVICES SECTION**

Public Services staff fielded 102,312 requests in 2002/2003. This is an increase of 12% over the previous year.

In fiscal year 2002/2003 Web Delivery (direct to patron) became the leading mechanism for filling document delivery requests, followed closely by Relais delivery to campus libraries. Web Delivery accounts for 48% of document delivery, Relais to libraries for patron pickup is 39%, and requests filled by Ariel or photocopy made up only 13% of SRLF document delivery.

- The 2002/2003 fiscal year found VDX still being tested by UCLA, UCSB, and SRLF. In weekly meetings, staff from UCLA and SRLF ILL units continued to review VDX performance and software problems. A detailed list of problems and desired enhancements was compiled by the group during this time and then submitted to CDL and Fretwell Downing (the VDX vendor). Weekly testing reports were also submitted. The VDX group kept in constant contact with CDL throughout this time in an effort to get VDX up and running.
- From February through May 2003 the SRLF participated with UCLA Library in the Association of Research Library's ILL study, headed by Mary Jackson. Participants collected data on costs and ILL statistics for the fiscal year 2001/2002, and conducted turnaround time studies during a three month period. The ARL findings will be analyzed in 2003/2004.
- The SRLF began reporting circulation statistics online, along with the UCLA libraries, in July of 2002. In November 2002 we also began recording online statistics for reference and informational questions fielded at our front desk, by telephone, and by email.

UCLA libraries and archives that have non-circulating collections at the SRLF have special user authorizations that permit these units to submit paging requests via UCLA's OPAC. Additional units that have recently been granted online request authorizations are Ethnomusicology Archive, the Instructional Media Library, Young Research Library Non-Circulating Collection, and the Shared Processing Facility. These authorizations and online requests facilitate the retrieval process by eliminating multiple work streams in the SRLF circulation section.

The CMI Project concluded on September 30, 2002. During the one-year study period, SRLF stored journals for experimental titles held by UCLA and UCI libraries, and 2,580 items were processed. SRLF received and filled only sixteen requests for journal articles during that year. SRLF's statistics have been incorporated in the draft report of the preliminary findings from the CMI Study, issued by UCOP in July 2003.

#### COMPUTING AND TELECOMMUNICATIONS

UCLA Library upgraded the Library's email server during the summer of 2002. Simeon, the standard email client software, did not work with the new email server. Support for Simeon had been discontinued for some time and Simeon lack some desired features found in more current email clients. Claire Bellanti and Dave Scholl began participating on an email testing team in August 2002. Sun One's web email was selected for the web access. The initial decision was to forgo installing a Windows based client and use only a web based interface. As testing of web mail progressed, it became apparent that it was not the ideal solution for everyone. Testing then began on current IMAP email clients. Mulberry from Cyrusoft International, Inc. was eventually selected as the Windows based client because of its similarity to Simeon while supporting a number of new features and centralized administration. Testing continued throughout the year and plans were made in late Spring to begin installing Mulberry and training staff in using Web Mail and Mulberry during the summer months.

Testing Windows XP continued in the first part of this fiscal year for preparation to upgrade the operating system of staff machines from Windows NT to Windows XP. Microsoft's support for Windows NT was to end in December 2002 but eventually was extended to June 2003. All standard and non standard applications, including scripts and macros, were tested and configured for the new operating system. When the TAOS clients were determined to be compatible with XP, an implementation schedule began in February and all staff workstations were upgraded by the end of March. All staff attended a brief training session on the new features and changes to the operating system.

In September, planning began to upgrade the 6 existing custom built Pentium III 450 MHZ computers that were due for replacement. Dave Parkinson and Dave Scholl researched current hardware and determined the needs for hardware replacement. The parts were ordered and assembled in November. After resolving several complications with one of the vendors and some hardware issues, the machines were put into production in December.

Macros using Windows Script Host (WSH) scripts to automate keystrokes were introduced to SRLF staff a couple of years ago. With the availability of overtime hours for SRLF processors and select UCLA Library staff, greater interest increased in Library wide deployment of these macros. Training WSH script writers became a necessity for the deployment. Dave Scholl assembled the necessary software components and wrote a beginner's training manual. This manual was used to teach beginning WSH Script writing in two sessions during December to a small number of SRLF and UCLA Library staff employees. The class provided the script writers information on the basics of Windows Script Host, using Winkey keyboard launch utility, an introduction to VBScript and very simple scripts for automating keystrokes. Depending on the need, additional classes for VBScript and more advanced WSH Script writing may be planned for the future.

A new HP 5500c Color Scanner was installed in Preservation Microfilming for a digitization project. The project required scanning several thousand postcards into Photoshop. The color scanner has an automated small document feeder and a transparency\film scanner attachment. Along with the scanner an Aiptek Hyperpen graphics tablet input device was installed to assist in Photoshop editing of the scanned images.

Efforts on a new look for the public website began in early Spring. Plans to release the development version to production are tentatively scheduled for Fall quarter, 2003. Revision of the present website content is completed through Macromedia's Contribute software. This software allows non-web professionals to update content and publish back to the website without having to know HTML, web programming languages or involved the assistance of a web programmer. The new site focuses on simplifying navigation and accessing content more easily.

The barcode scanners in the circulation area receive heavy wear and tear on a daily basis. Since the length of the barcode scanner cables is limited, the cables are often stretched to their extreme when items are charged out or discharged. Stretching the cables eventually causes damage or failure of the cable or scanner. SRLF staff researched a variety of wireless and cordless scanners as possible replacements, and four wireless scanners were soon purchased and installed. The scanners allow the circulation staff to walk some distance from the computer and scan items on book trucks that would not be reachable with the old cable scanners.

Dave Scholl worked with Connie Lynch from UCLA Library's LIS staff on a project to create an online web application that allows Technical Automation Contacts (TAC) and LIS staff to read or update access to the Library's computer inventory database. This database stores inventory information for all computers and users on the Library domain. The project included converting a single table Access database into a multi-table relational Access database, and writing a web application for this database in ColdFusion. The purpose of the application is to have one place to gather, store and obtain reports for computer and user account information. Prior to the existence of this web application, much of the inventory process was done manually through several different steps. The application allows for more accurate data to be input, and provides several search and reporting features that were previously only available to select LIS staff. The application was completed and moved to the production server in Fall Quarter of 2002.

#### PRESERVATION MICROFILMING SERVICE

Production figures for 2002/2003 include:

- © 115,116 frames captured on 35mm film
- 302 master negative reels
- 465 print negative reels
- © 2,059 positive reel copies
- **©** 8,216 digitized images
- © 68 CDs burned
- ② 2,032 printed pages from scan
- 476 photocopied pages
- © Recharge/Invoice totals of \$76,380.56

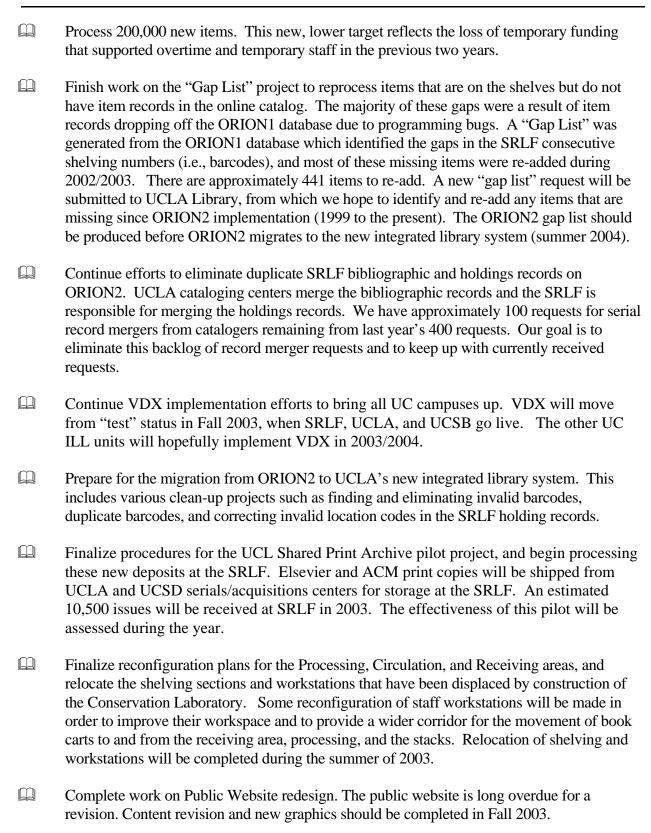
Work orders for original preservation microfilming fell significantly from the previous year, and 19% fewer reels of film were produced this year. However, digitization requests now represent a much greater portion of the work orders. In 2002/2003 digitization jobs increased by 109% over the previous year, and the number of CDs burned rose by 134%.

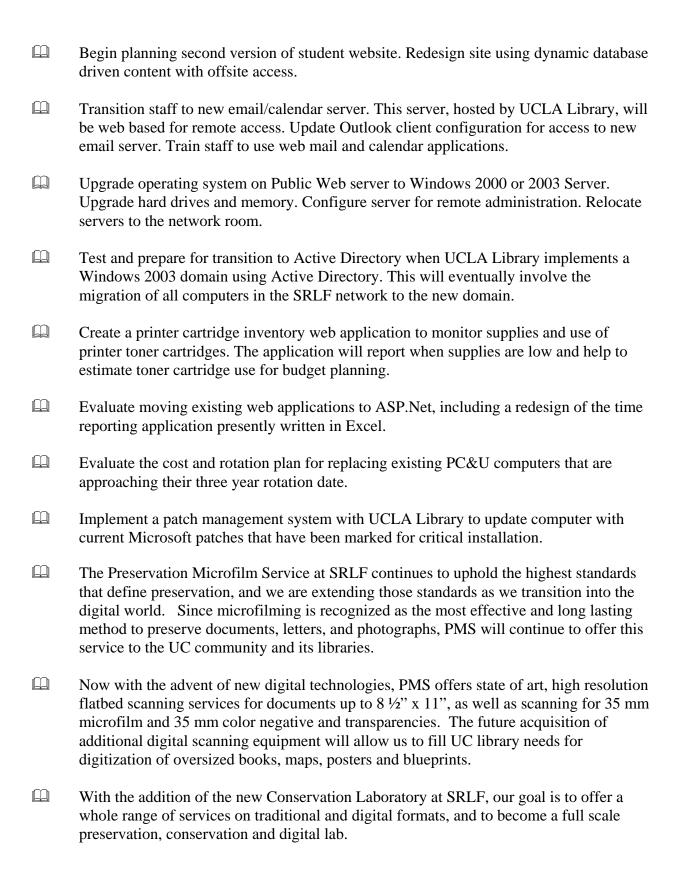
In the Spring of 2003, staff began working on a large digitization job for the Pomona Public Library. Using a flatbed color scanner, PMS is producing preservation-quality digital images of 5000 postcards that will be accessible through a web site of the Pomona Public Library (PPL). PMS staff scan the images, clean and crop using Photoshop, and then burn CDs which serve as backup files and the delivery method from SRLF to the PPL. The metadata for these images is provided by staff at the PPL. Phase 1 (5000 images) of the postcard project will be completed in the summer of 2003.

#### **CONSERVATION LABORATORY**

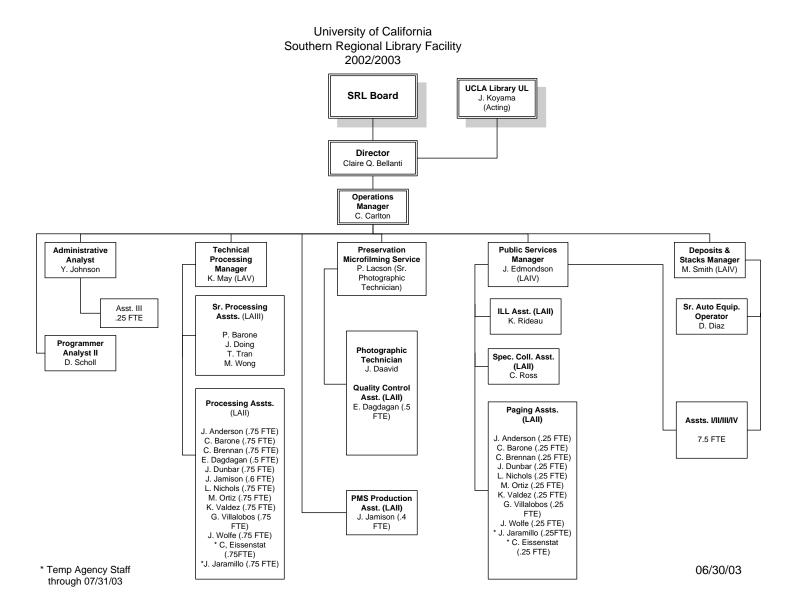
Construction of the UCLA Conservation Lab, housed at the Southern Regional Library Facility, began in April 2003. The initial work involved demolition of existing shelving racks to make room for the laboratory. Four workstations in the circulation/ILL work area will be relocated and reconfigured so that incoming deposits and daily circulation traffic can flow efficiently within a smaller work area. Construction is expected to be completed in Fall, 2003.

#### IV GOALS AND STRATEGIES FOR 2003/2004





#### **APPENDIX I: Organization Chart**



#### APPENDIX II: SRLF Staff Personnel List 2002/2003

#### **ADMINISTRATION**

Director Claire Bellanti

Operations Manager Colleen Carlton

Administrative Analyst Yvette Johnson

Programmer/Analyst II David Scholl

#### ACCESS SERVICES/ILL

Supervisor, LA IV Jon Edmondson

Library Assistant II James Anderson (.25 FTE)

Christine Barone (.25 FTE) Christopher Brennan (.25 FTE) Jefferson Dunbar (.25 FTE) Lenya Nichols (.25 FTE) Maria Ortiz (.25 FTE)

Keith Rideau Calvin Ross

Karla Valdez (.25 FTE)

Gerardo Villalobos (.25 FTE)

Jesse Wolfe (.25 FTE)

#### **DEPOSITS & STACK MAINTENANCE**

Supervisor, LA IV Matthew Smith

Senior Automotive

Equipment Operator Darren Diaz

Library Assistant II Brian O'Camb (.5 FTE)

**Student Assistants** 

(Assts. 1-4, LA I) 7.5 FTE

#### PRESERVATION MICROFILMING SERVICE

Sr.Photographic Technician Peter Lacson

Photographic Technician Joel Daavid

Library Assistant II

Quality Control Edwin Dagdagan

Library Assistant II

Production Assistant Jina Jamison (.4 FTE)

#### TECHNICAL PROCESSING

Supervisor, LA V Karen May

Library Assistant III Paul Barone

Doing Tin Tran Mary Wong

Library Assistant II James Anderson (.75 FTE)

Christine Barone (.75 FTE) Christopher Brennan (.75 FTE) Jefferson Dunbar (.75 FTE) Jina Jamison (.6 FTE)

Jina Jamison (.6 FTE)
Lenya Nichols (.75 FTE)
Maria Ortiz (.75 FTE)
Karla Valdez (.75 FTE)
Gerardo Villalobos (.75 FTE)

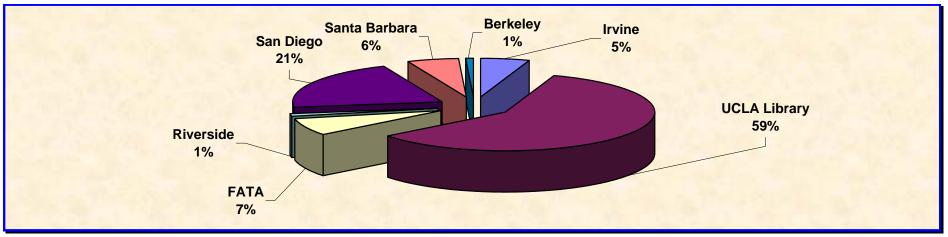
Jesse Wolfe (.75 FTE)

#### **TEMP AGENCY ASSISTANTS:**

Cigdem Eissenstadt Daniel Hindes Jessica Jaramillo

### **APPENDIX III: Deposits and Processing Statistics**

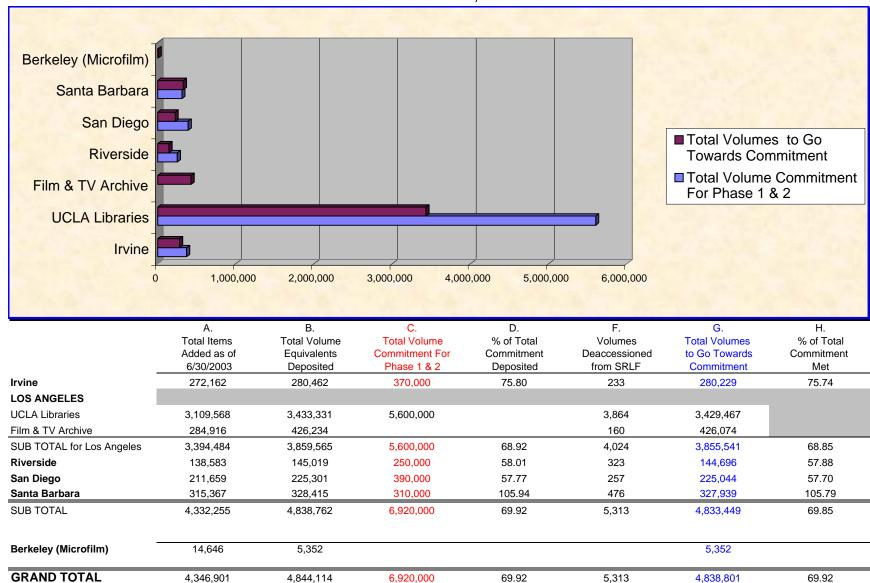
# ITEMS RECEIVED JULY 2002 thru JUNE 2003



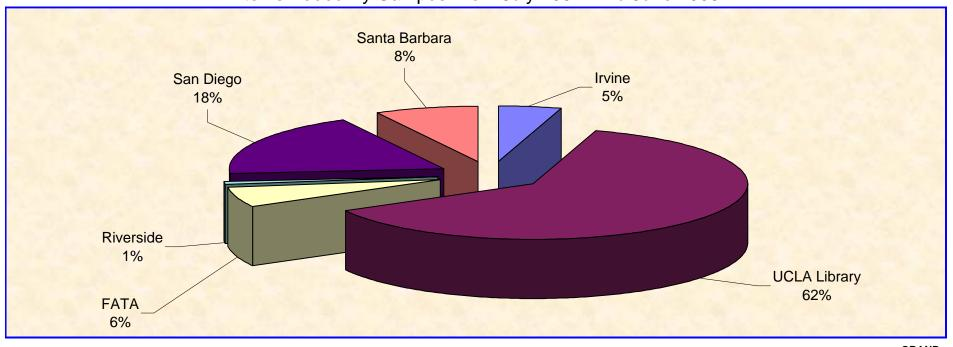
**Number of Items Received** 

_	Jul-02	Aug-02	Sep-02	Oct-02	Nov-02	Dec-02	Jan-03	Feb-03	Mar-03	Apr-03	May-03	Jun-03	To Date
Berkeley	0	0	0	0	0	0	0	1,273	307	774	0	0	2,354
Irvine	0	1,710	1,582	1,900	0	1,446	1,485	1,826	0	1,806	1,159	1,219	14,133
Los Angeles					<u> </u>								
UCLA Library	17,349	15,791	11,615	12,671	13,461	8,841	11,169	10,485	11,091	8,516	20,346	14,956	156,291
FATA	834	1,281	1,470	766	2,026	1,048	1,612	1,903	3,223	2,229	1,155	1,891	19,438
Los Angels. Subtotal	18,183	17,072	13,085	13,437	15,487	9,889	12,781	12,388	14,314	10,745	21,501	16,847	175,729
Riverside	0	0	0	0	0	0	0	3,073	0	0	0	0	3,073
San Diego	2,215	4,291	6,989	5,535	1,765	1,789	5,202	6,160	5,865	4,638	5,695	4,536	54,680
Santa Barbara	0	2,052	1,989	0	0	1,991	0	2,051	2,059	0	2,503	2,022	14,667
Deposits Received	20,398	25,125	23,645	20,872	17,252	15,115	19,468	26,771	22,545	17,963	30,858	24,624	264,636

## Campus Commitment Rates In Volume Equivalents As Of June 30, 2003

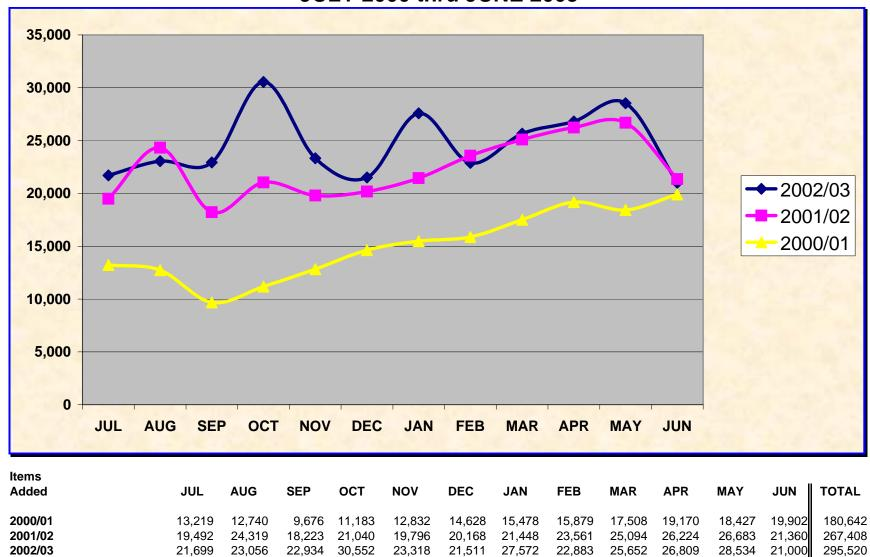


U. C. Southern Regional Library Facility Items Added By Campus From July 2002 Thru June 2003



Items Added	Jul-02	Aug-02	Sep-02	Oct-02	Nov-02	Dec-02	Jan-03	Feb-03	Mar-03	Apr-03	May-03	Jun-03	2002/03 TOTAL	1987/02 TOTAL	GRAND TOTAL TO DATE
Irvine	604	192	1,750	1,857	1,469	992	1,723	571	766	2,342	1,532	17	13,815	258,347	272,162
Los Angeles															
UCLA Library	16,249	17,828	15,319	18,707	13,726	11,544	14,073	11,501	16,417	17,749	14,644	16,076	183,833	2,925,735	3,109,568
FATA	1,759	1,400	1,755	1,493	1,602	1,551	1,585	689	1,206	1,468	1,387	1,292	17,187	56,005	73,192
Los Angeles Sub-Total	18,008	19,228	17,074	20,200	15,328	13,095	15,658	12,190	17,623	19,217	16,031	17,368	201,020	2,981,740	3,182,760
Riverside	0	0	14	1	0	24	41	1,979	477	232	131	0	2,899	135,684	138,583
San Diego	1,452	1,750	3,016	6,836	6,104	4,888	6,467	4,351	4,235	4,943	8,700	1,883	54,625	157,034	211,659
Santa Barbara	1,635	1,886	1,080	1,658	417	2,512	3,683	3,792	2,551	75	2,140	1,732	23,161	292,206	315,367
Total	21,699	23,056	22,934	30,552	23,318	21,511	27,572	22,883	25,652	26,809	28,534	21,000	295,520	3,825,011	4,120,531

# ITEMS ADDED JULY 2000 thru JUNE 2003



54,410

60,115

50,833

62,775

55,946

56,307

64,498

62,323

68,254

72,203

73,644

62,262

Total

### U. C Southern Regional Library Facility Selected Statistics July 2002 Thru June 2003 Processing Statistics

#### **DEACCESSIONED ITEMS**

	Jul 2002	Aug 2002	Sep 2002	Oct 2002	Nov 2002	Dec 2002	Jan 2003	Feb 2003	Mar 2003	Apr 2003	May 2003	Jun 2003	2002/03 TOTAL	1987/2002 TOTAL	GRAND TOTAL TO DATE
IRVINE	0	0	0	7	0	0	0	0	0	0	0	0	7	226	233
LOS ANGELES	14	0	66	0	73	50	0	105	65	6	0	0	379	3,128	3,507
RIVERSIDE	0	0	3	0	0	1	1	1	0	4	0	0	10	316	326
SAN DIEGO	25	0	0	0	0	0	0	0	3	4	0	0	32	372	404
SANTA BARBARA	0	0	0	0	0	32	0	0	0	0	0	0	32	446	478
TOTAL	39	0	69	7	73	83	1	106	68	14	0	0	460	4,488	4,948

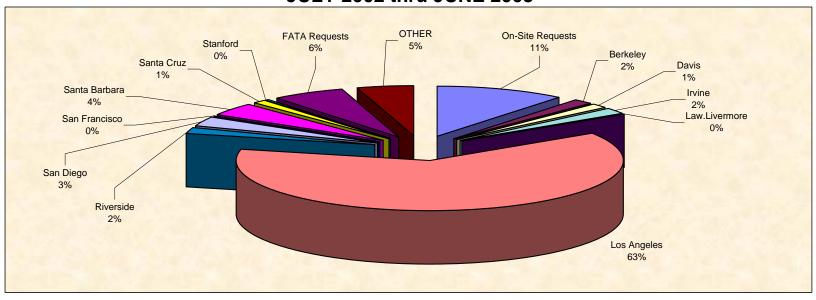
### PROCESSING PROBLEMS, EXCLUDING DUPLICATES, REPORTED TO DEPOSITING CAMPUS FOR RESOLUTION JULY 2003 THRU JUNE 2004 (Title Count)

	Jul 2002	Aug 2002	Sep 2002	Oct 2002	Nov 2002	Dec 2002	Jan 2003	Feb 2003	Mar 2003	Apr 2003	May 2003	Jun 2003	2002/03 TOTAL			
IRVINE	2	2	0	1	0	0	0	1	2	3	0	0	11			•
LOS ANGELES	1,149	1,401	1,056	1,263	0	141	708	1,311	766	1,199	1,429	357	10,780			
RIVERSIDE	0	0	0	2	0	0	0	6	4	1	1	0	14			
SAN DIEGO	22	1	10	75	0	36	54	94	42	21	19	11	385			
SANTA BARBARA	33	3	8	2	0	0	29	87	25	7	16	8	218			
TOTAL	1,206	1,407	1,074	1,343	0	177	791	1,499	839	1,231	1,465	376	11,408			=
DUPLICATE ITEMS RETU FOR RESOLUTION JULY														PROBLEMS & DUPS 2002/03	PROBLEMS & DUPS	GRAND
	Jul	Aug	Sep	Oct	Nov	Dec	Jan	Feb	Mar	Apr	May	Jun	2002/03	GRAND	1987/2002	TOTAL
	2002	2002	2002	2002	2002	2002	2003	2003	2003	2003	2003	2003	TOTAL	TOTAL	TOTAL	TO DATE
IDVANE	0		0			0	0	0	0					4.1	0.00	0.070

	2002	2002	Зер 2002	2002	2002	2002	2003	2003	2003	2003	2003	2003	TOTAL	TOTAL	TOTAL	TO DATE
IRVINE	0	0	0	0	0	0	0	0	0	0	0	0	0	11	6,267	6,278
LOS ANGELES	0	0	0	0	0	681	567	932	860	1,946	1,562	1,060	7,608	18,388	99,499	117,887
RIVERSIDE	0	0	0	0	0	0	0	0	0	0	0	0	0	14	3,768	3,782
SAN DIEGO	136	0	0	30	0	15	54	14	27	0	491	154	921	1,306	13,915	15,221
SANTA BARBARA	0	0	0	0	0	0	0	10	0	0	0	0	10	228	13,069	13,297
TOTAL	136	0	0	30	0	696	621	956	887	1,946	2,053	1,214	8,539	19,947	136,518	156,465
00440 70744	1.040	4 407	4.074	4.070	•	070	4 440	0.455	4.700	0.477	0.540	4.500	10.017		100 510	450 405
GRAND TOTAL	1,342	1,407	1,074	1,373	0	873	1,412	2,455	1,726	3,177	3,518	1,590	19,947		136,518	156,465

### **APPENDIX IV: Public Service Statistics**

# PAGING REQUESTS JULY 2002 thru JUNE 2003

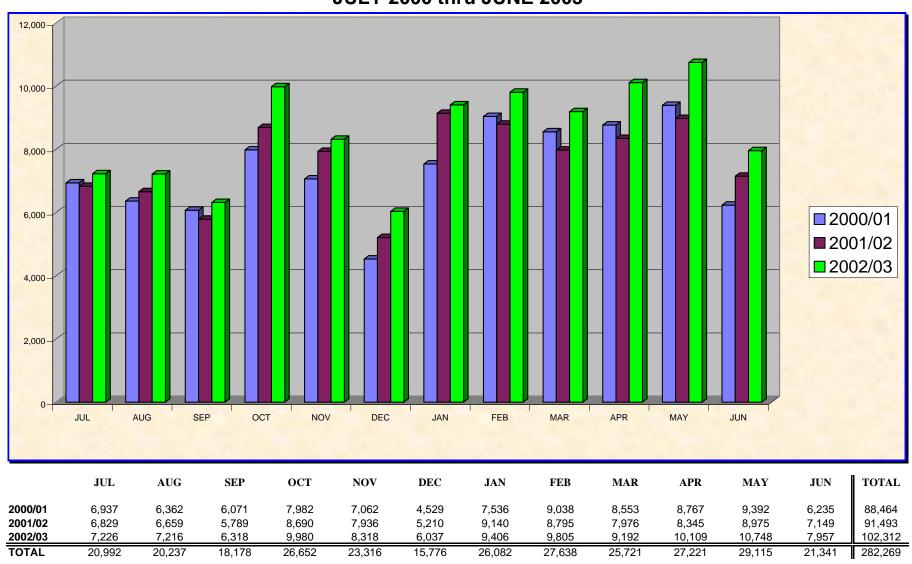


	Jul-02	Aug-02	Sep-02	Oct-02	Nov-02	Dec-02	Jan-03	Feb-03	Mar-03	Apr-03	May-03	Jun-03	To Date
On-Site Requests	606	755	621	828	899	818	1017	991	1136	1489	1169	838	11,167

#### **Origin of Paging Requests**

	Jul-02	Aug-02	Sep-02	Oct-02	Nov-02	Dec-02	Jan-03	Feb-03	Mar-03	Apr-03	May-03	Jun-03	To Date
Berkeley	102	90	142	222	164	72	120	142	130	145	125	83	1,537
Davis	74	78	115	121	106	104	135	160	91	184	229	132	1,529
Irvine	170	186	177	186	113	118	187	129	180	204	197	171	2,018
Law.Livermore	9	1	0	12	4	2	3	11	5	5	2	19	73
Los Angeles	4692	4480	3790	6092	5489	3653	5857	6056	5904	6024	6884	5056	63,977
Riverside	137	153	119	201	172	125	222	239	187	132	215	122	2,024
San Diego	182	157	146	363	292	157	305	364	233	351	283	257	3,090
San Francisco	21	15	19	21	15	13	22	25	22	40	31	13	257
Santa Barbara	313	338	256	418	288	256	343	507	321	402	404	236	4,082
Santa Cruz	65	80	59	113	68	76	138	172	104	115	166	49	1,205
Stanford	18	21	11	13	9	7	24	26	38	21	29	32	249
SUB TOTAL	5,783	5,599	4,834	7,762	6,720	4,583	7,356	7,831	7,215	7,623	8,565	6,170	80,041
_													
FATA Requests	406	474	430	845	416	382	508	544	457	549	558	565	6,134
_													
OTHER	431	388	433	545	283	254	525	439	384	448	456	384	4,970
-													
GRAND TOTAL	7,226	7,216	6,318	9,980	8,318	6,037	9,406	9,805	9,192	10,109	10,748	7,957	102,312

# PAGING REQUESTS JULY 2000 thru JUNE 2003



Requests Filled by Relais	Jul-02 0	Aug-02	Sep-02 0	Oct-02	Nov-02 0	Dec-02	Jan-03	Feb-03	Mar-03 0	Apr-03	May-03	Jun-03	To Date
Paper Pickup at Library Berkeley Cal Tech	ţ		10	14	15		18	9		12	1 8	19	159
Cedars Sinai							0				0		0
Claremont				0	0	.}	0				0	0	3
Davis Irvine	}			0 7	0 14	<del></del>	0 9	0 12			9	16	0 111
Law.Livermore				16	5		0		·		0		56
Loyola	0			6	2		2	1	0		2	0	18
Occidental				0	0		0	0		0	0	0	0
Riverside San Francisco	\$		15 0	31	13	·}	25 0	25 3	***************************************	8 6	26 2	19	253 20
San Diego		18	21	15	34	d	30	15		16	9	21	236
Santa Barbara	15		14	20	11		24	29	19	5	20	9	190
Santa Cruz	2			4	3		6				3	3	38
Stanford UCLA Harbor	<u> </u>	2 2	0 5	1 4	0		1	3		0 2	0		8 27
USC				0	0	·	0	0			0	0	0
Other	-			0			0		0		0		7
Total	95	82	76	120	97	72	116	108	113	69	81	98	1,127
Requests Filled by Web Delivery	Jul-03	Aug-03	Sep-03	Oct-03	Nov-03	Dec-03	Jan-04	Feb-04	Mar-04	Apr-04	May-04	Jun-04	To Date
(PDF) Berkeley				2		,	1						17
Cal Tech				0	0	.}	0				0	0	0
Cedars Sinai			0	13	0		0	0		0	0	0	174
Claremont Davis				3	31		21 6	16 4	·	29 2	6 3		174 40
Irvine		}	40	5	1		3	2		2	6		78
Law.Livermore	<b></b>	\$		0	0		0	0		2	1	0	3
Los Angeles	-			4	0	\$	6 0	3 0	***************************************		4	2	91
Occidental Riverside				11	14	d	35	0 19	<u> </u>	19	0 35	19	0 208
San Diego	0	<b></b>	0	1	4		6	12		4	5	7	45
San Francisco		3	4	4	4	<u> </u>	6			7	4	2	45
Santa Barbara	29	<del></del>	34	68	31 10		32 17	48	***************************************	22 8	33 7	30	483
Santa Cruz Stanford	4 0	<u> </u>		4	0		0	7			0	0	82 0
USC				0			0				0	0	0
Other		-		2	1	$\leftarrow$	1	2			1	3	21
Total Sent by Web Delivery	88	94	102	117	101	79	134	120	144	104	107	97	1287
Requests Filled by ARIEL	Jul-02	Aug-02	Sep-02	Oct-02	Nov-02	Dec-02	Jan-03	Feb-03	Mar-03	Apr-03	May-03	Jun-03	To Date
Requests Filled by ARIEL Azusa				Oct-02	Nov-02		<b>Jan-03</b>				<b>May-03</b>	<b>Jun-03</b>	To Date
Azusa Berkeley	0 3	0	0 7	4 6	3 2	0 1	0 10	12 3	7 10	2 3	10 6	0 4	38 63
Azusa Berkeley Cal Tech	0 3 0	0 8 0	0 7 0	4 6 0	3 2 0	0 1 0	0 10 0	12 3 0	7 10 0	2 3 0	10 6 0	0 4 0	38 63 0
Azusa Berkeley	0 3 0 0	0 8 0	0 7 0 0	4 6	3 2 0 0	0 1 0 0	0 10	12 3 0	7 10 0 0	2 3 0	10 6	0 4 0 0	38 63
Azusa Berkeley Cal Tech Cedars Sinai Claremoni Davis	0 3 0 0 0	0 8 0 0 0	0 7 0 0 0	4 6 0 0 0 8	3 2 0 0 0 0 2	0 1 0 0 0 2	0 10 0 0 0	12 3 0 0 0 5	7 10 0 0 0	2 3 0 0 0 3	10 6 0 0 0	0 4 0 0 0	38 63 0 0 0 86
Azusa Berkeley Cal Tech Cedars Sinai Claremont Davis Irvine	0 3 0 0 0 0 8	0 8 0 0 0 6	0 7 0 0 0 8	4 6 0 0 0 8	3 2 0 0 0 0 2	0 1 0 0 0 2	0 10 0 0 0 10	12 3 0 0 0 0 5	7 10 0 0 0 0 8	2 3 0 0 0 3	10 6 0 0 0 11	0 4 0 0 0 15	38 63 0 0 0 0 86
Azusa Berkeley Cal Tech Cedars Sinai Claremont Davis Irvine Law.Livermore	0 3 0 0 0 0 8 8	0 8 0 0 0 6 0	0 7 0 0 0 8 0	4 6 0 0 0 8 0	3 2 0 0 0 0 2 0 0	0 1 0 0 0 0 2 0	0 10 0 0 0 10 0	12 3 0 0 0 5 0	7 10 0 0 0 0 8 0	2 3 0 0 0 3 0	10 6 0 0 0 11 0	0 4 0 0 0 15	38 63 0 0 0 0 86 0
Azusa Berkeley Cal Tech Cedars Sinai Claremont Davis Irvine	0 3 0 0 0 8 0 0	0 8 0 0 0 6 0 0	0 7 0 0 0 8 0	4 6 0 0 0 8	3 2 0 0 0 0 2	0 1 0 0 0 2 0 0	0 10 0 0 0 10	12 3 0 0 0 5 0	7 10 0 0 0 8 0 0	2 3 0 0 0 3 0 0	10 6 0 0 0 11	0 4 0 0 0 15 0	38 63 0 0 0 0 86
Azusa Berkeley Cal Tech Cedars Sinai Claremont Davis Irvine Law.Livermore Occidental Riverside San Francisco	0 3 0 0 0 0 8 8 0 0 0 0 0 0 0 0 0 0 0 0	0 8 0 0 0 6 0 0 0 0	0 7 0 0 0 8 8 0 0 0	4 6 0 0 0 8 8 0 0 1	3 2 0 0 0 0 2 0 0 0 0 0 0 0 0 0 0 0 0 0	0 1 0 0 0 2 0 0 0 1	0 10 0 0 0 10 0 0 0 0	12 3 0 0 0 5 5 0 1 1 0 0	7 10 0 0 0 8 0 0 0 0 0 0 0 0 0 0 0 0 0 0	2 3 0 0 0 3 3 0 0 0 0	10 6 0 0 0 11 0 0 0 0	0 4 0 0 0 15 0 0 0 0	38 63 0 0 0 86 0 1 1 2 0
Azusa Berkeley Cal Tech Cedars Sinai Claremont Davis Irvine Law.Livermore Occidental Riverside San Francisco San Diego	0 3 0 0 0 8 0 0 0 0 0 0 0 0 0 0 0 0 0 0	0 8 0 0 0 6 0 0 0 0 0	0 77 0 0 0 8 8 0 0 0 0 0	4 6 0 0 0 8 0 0 1 0 1	3 2 0 0 0 0 2 0 0 0 0 0 0 0 0 0 0 0 0 0	0 1 0 0 0 2 0 0 1 0 0	0 10 0 0 0 10 0 0 0 0 0	12 3 0 0 0 5 0 1 1 0 0 0	7 10 0 0 0 0 0 0 0 0 0 0 0 0 0 0 0 0 0 0	2 3 0 0 0 3 0 0 0 0 0 0 0 0 0 0 0 0 0 0	10 6 0 0 0 11 0 0 0 0 0	0 4 0 0 0 15 0 0 0 0	38 63 0 0 0 0 86 0 1 1 2 0 2
Azusa Berkeley Cal Tech Cedars Sinai Claremont Davis Irvine Law.Livermore Occidental Riverside San Francisco	0 3 0 0 0 8 0 0 0 0 0 0 0 0 0 0 0 0 0 0	0 8 0 0 0 6 0 0 0 0 1 1	0 77 0 0 0 8 8 0 0 0 0 0 0	4 6 0 0 0 8 8 0 0 1	3 2 0 0 0 0 2 0 0 0 0 0 0 0 0 0 0 0 0 0	0 1 0 0 2 0 0 1 0 0 0 0	0 10 0 0 0 10 0 0 0 0	12 3 0 0 0 5 0 1 1 0 0 0 0	7 10 0 0 0 0 0 0 0 0 0 0 0 0 0 0 0 0 0 0	2 3 0 0 0 3 0 0 0 0 0 0 0 0 0 0 0 0 0 0	10 6 0 0 0 11 0 0 0 0	0 4 0 0 0 15 0 0 0 0	38 63 0 0 0 86 0 1 1 2 0
Azusa Berkeley Cal Tech Cedars Sinai Claremont Davis Irvine Law.Livermore Occidental Riverside San Francisco San Diego Santa Barbara Santa Cruz Stanford	0 0 0 0 0 8 8 0 0 0 0 0 0 0 0 0 0 0 0 0	0 8 0 0 0 6 0 0 0 0 1 1 0 0 2 2	0 77 0 0 0 0 8 8 0 0 0 0 0 0 0 0 0 0 0 0	4 6 0 0 0 8 8 0 0 1 1 0 0 0 0	3 3 2 2 0 0 0 0 0 0 0 0 0 0 0 0 0 0 0 0	0 1 0 0 0 2 0 0 0 1 1 0 0 0	0 0 0 0 0 0 0 0 0 0 0 0 0 0 0 0 0 0 0	12 3 3 0 0 0 0 0 0 0 0 0 0 0 0 0 0 0 0 0 0	7 10 0 0 0 8 8 0 0 0 0 0 0 0 0 0 0 0 0 0	2 3 0 0 0 0 3 3 0 0 0 0 0 0 0 0 0 0 0 0	10 6 0 0 0 0 0 11 11 0 0 0 0 0 0 0 0 0 0	0 4 4 0 0 0 0 155 0 0 0 0 0 0 0 0 0 0 0 0 0 0	38 63 0 0 0 86 0 1 2 0 0 2 0 0 5 0
Azusa Berkeley Cal Tech Cedars Sinai Claremont Davis Irvine Law.Livermore Occidental Riverside San Francisco San Diego Santa Barbara Santa Cruz Stanford	0 33 0 0 0 0 8 8 0 0 0 0 0 0 0 0 0 0 0 0	0 0 8 8 8 0 0 0 0 0 0 0 0 0 0 0 0 0 0 0	0 77 0 0 0 8 8 0 0 0 0 0 0 0 0 0 0 0 0 0	4 6 0 0 0 8 8 0 0 0 1 1 1 0 0 0 0 0 0 0 0 0	3 2 0 0 0 0 2 2 0 0 0 0 0 0 0 0 0 0 0 0	0 1 0 0 0 2 0 0 0 1 1 0 0 0 0	0 10 0 0 0 0 0 0 0 0 0 0 0 0 0 0 0 0 0	12 3 0 0 0 0 5 5 0 0 1 1 0 0 0 0 0 0 0 0 0 0	77 100 00 00 00 88 80 00 00 00 00 00 00 00 0	2 3 0 0 0 3 3 0 0 0 0 0 0 0 0 0 0 0 0 0	10 6 6 0 0 0 0 0 0 0 0 0 0 0 0 0 0 0 0 0	0 4 0 0 0 15 0 0 0 0 0 0 0 0 0 0 0 0 0 0 0	38 63 0 0 0 86 0 1 2 0 0 2 0 0 0 2 2
Azusa Berkeley Cal Tech Cedars Sinai Claremont Davis Irvine Law.Livermore Occidental Riverside San Francisco San Diego Santa Barbara Santa Cruz Stanford USC	0 33 0 0 0 0 8 8 0 0 0 0 0 0 0 0 0 0 0 0	0 0 0 0 0 0 0 0 0 0 0 0 0 0 0 0 0 0 0	0 77 0 0 0 0 8 8 8 0 0 0 0 0 0 0 0 0 0 0	4 6 0 0 0 8 8 0 0 0 1 1 0 0 0 0 0 0 0 0 0 0	3 2 0 0 0 0 0 0 0 0 0 0 0 0 0 0 0 0 0 0	0 1 0 0 0 2 0 0 0 1 0 0 0 0 0 0 0 0 0 0	0 0 0 0 0 0 0 0 0 0 0 0 0 0 0 0 0 0 0	12 3 0 0 0 0 5 5 0 0 0 0 0 0 0 0 0 0 0 0 0	77 10 0 0 0 0 0 0 0 0 0 0 0 0 0 0 0 0 0	2 3 3 0 0 0 3 3 3 0 0 0 0 0 0 0 0 0 0 0	10 6 6 0 0 0 0 0 0 0 0 0 0 0 0 0 0 0 0 0	0 4 0 0 0 15 0 0 0 0 0 0 0 0 0 0 0 0 0 0 0	38 63 0 0 0 86 0 1 2 0 0 0 5 0 0
Azusa Berkeley Cal Tech Cedars Sinai Claremont Davis Irvine Law.Livermore Occidental Riverside San Francisco San Diego Santa Barbara Santa Cruz Stanford	0 33 0 0 0 0 8 8 0 0 0 0 0 0 0 0 0 0 0 0	0 0 0 0 0 0 0 0 0 0 0 0 0 0 0 0 0 0 0	0 77 0 0 0 8 8 0 0 0 0 0 0 0 0 0 0 0 0 0	4 6 0 0 0 8 8 0 0 0 1 1 0 0 0 0 0 0 0 0 0 0	3 2 0 0 0 0 0 0 0 0 0 0 0 0 0 0 0 0 0 0	0 1 0 0 0 2 0 0 0 1 0 0 0 0 0 0 0 0 0 0	0 10 0 0 0 0 0 0 0 0 0 0 0 0 0 0 0 0 0	12 3 0 0 0 0 5 5 0 0 0 0 0 0 0 0 0 0 0 0 0	77 10 0 0 0 0 0 0 0 0 0 0 0 0 0 0 0 0 0	2 3 3 0 0 0 3 3 3 0 0 0 0 0 0 0 0 0 0 0	10 6 6 0 0 0 0 0 0 0 0 0 0 0 0 0 0 0 0 0	0 4 0 0 0 15 0 0 0 0 0 0 0 0 0 0 0 0 0 0 0	38 63 0 0 0 86 0 1 2 0 0 0 5 0 0
Azusa Berkeley Cal Tech Cedars Sinaia Claremont Davis Irvine Law.Livermore Occidental Riverside San Francisco San Diego Santa Barbara Santa Cruz Stanford USC Other Total Sent by Ariel	0 3 3 0 0 0 0 0 0 0 0 0 0 0 0 0 0 0 0 1 10 25	0 8 8 0 0 0 0 0 0 0 0 0 0 0 0 0 0 0 0 0	0 77 0 0 0 0 8 8 0 0 0 0 0 0 0 0 0 0 0 0	4 6 0 0 0 8 8 0 0 1 1 0 0 0 0 0 0 0 1 1 0 0 0 0	3 2 0 0 0 0 0 0 0 0 0 0 0 0 0 0 0 0 0 1 1 1 6 Nov-02	0 1 0 0 0 2 0 0 1 1 0 0 0 0 0 0 0 0 0 1 1 0 0 0 0	0 10 0 0 0 0 0 0 0 0 0 0 0 0 0 0 0 0 0	12 3 0 0 0 0 5 5 0 1 1 0 0 0 0 0 0 0 1 1 1 0 1 1 1 1	77 10 0 0 0 0 0 8 8 0 0 0 0 0 0 0 0 0 0 0	2 3 0 0 0 3 3 0 0 0 0 0 0 0 0 0 0 0 0 0	10 6 0 0 0 11 11 0 0 0 0 0 0 0 0 0 0 0 0	0 4 0 0 0 15 0 0 0 0 0 0 0 0 0 0 0 0 0 0 0	38 63 0 0 0 86 0 1 2 2 0 0 5 5 0 24 75 258
Azusa Berkeley Cal Tech Cedars Sinai Claremont Davis Irvine Law.Livermore Occidental Riverside San Francisco San Diego Santa Barbara Santa Cruz Stanford USC Other Total Sent by Ariel	0 0 0 0 0 0 0 0 0 0 0 0 0 0 0 0 0 0 0	00 88 8 00 00 00 00 00 00 00 00 00 00 00	0 77 0 0 0 8 8 0 0 0 0 0 0 0 0 0 0 0 0 0	4 6 6 0 0 0 0 0 0 0 0 0 0 0 0 0 0 0 0 0	3 2 0 0 0 0 0 0 0 0 0 0 0 0 0 0 0 0 0 1 1 1 6 Nov-02	0 1 0 0 0 2 0 0 1 1 0 0 0 0 0 0 0 1 1 7 0 0 0 0 0 0	0 0 0 0 0 0 0 0 0 0 0 0 0 0 0 0 0 0 0	12 3 0 0 0 0 5 5 0 0 0 0 0 0 0 0 0 0 0 0 1 1 0 0 1 1 1 4 Feb-03	77 100 0 0 0 0 88 0 0 0 0 0 0 0 0 0 0 0 0	2 3 0 0 0 0 0 0 0 0 0 0 0 0 0 0 0 0 0 1 1 8 8 15  Apr-03	10 6 0 0 0 11 11 0 0 0 0 0 0 0 0 0 0 0 0	0 4 0 0 0 15 0 0 0 0 0 0 0 0 0 0 0 0 0 0 0	38 63 0 0 0 86 0 1 2 0 0 0 5 0 24 75 258
Azusa Berkeley Cal Tech Cedars Sinai Claremont Davis Irvine Law.Livermore Occidental Riverside San Francisco San Diego Santa Barbara Santa Cruz Stanford USC Other Total Sent by Ariel  Requests Filled by Photocopy  Azusa Berkeley	0 0 0 0 0 0 0 0 0 0 0 0 0 0 0 0 0 0 0	0 0 8 8 0 0 0 0 0 0 0 0 0 0 0 0 0 0 0 0	0 77 0 0 0 8 8 0 0 0 0 0 0 0 0 0 0 0 0 0	4 6 0 0 0 0 0 0 0 0 0 0 0 0 0 0 0 0 0 0	3 2 0 0 0 0 0 0 0 0 0 0 0 0 0 0 0 0 0 1 1 1 6 Nov-02	0 1 0 0 0 2 0 0 0 1 1 0 0 0 0 0 0 0 1 1 7 7 7 8 9 9 9 9 9 9 9 9 9 9 9 9 9 9 9 9	0 0 0 0 0 0 0 0 0 0 0 0 0 0 0 0 0 0 0	12 3 0 0 0 0 0 5 5 0 0 1 0 0 0 0 0 0 0 0 1 1 0 1 1 1 1	77 100 0 00 00 00 88 00 00 00 00 00 00 00 00	2 3 3 0 0 0 0 0 0 0 0 0 0 0 0 0 0 0 0 0	10 6 0 0 0 0 0 0 0 0 0 0 0 0 0 0 0 0 0 0	0 4 4 0 0 0 0 0 0 0 0 0 0 0 0 0 0 0 0 0	38 63 0 0 0 86 0 1 2 0 0 0 5 0 24 75 258
Azusa Berkeley Cal Tech Cedars Sinai Claremont Davis Irvine Law.Livermore Occidental Riverside San Francisco San Diego Santa Barbara Santa Cruz Stanford USC Other Total Sent by Ariel	0 0 0 0 0 0 0 0 0 0 0 0 0 0 0 0 0 0 0	0 0 8 8 0 0 0 0 0 0 0 0 0 0 0 0 0 0 0 0	0 0 7 7 0 0 0 0 0 0 0 0 0 0 0 0 0 0 0 0	4 6 0 0 0 0 0 0 0 0 0 0 0 0 0 0 0 0 0 0	3 2 0 0 0 0 0 0 0 0 0 0 0 0 0 0 0 0 0 1 1 1 6 Nov-02	0 1 0 0 0 0 0 0 0 0 0 1 1 1 1 1 7 1 1 7 1 1 1 1	0 0 0 0 0 0 0 0 0 0 0 0 0 0 0 0 0 0 0	12 3 0 0 0 0 0 5 5 0 1 1 0 0 0 0 0 0 0 0 1 1 Feb-03	77 10 0 0 0 0 0 0 8 8 8 0 0 0 0 0 0 0 0 0	2 3 3 0 0 0 0 0 0 0 0 0 0 0 0 0 0 0 0 0	10 6 0 0 0 11 11 0 0 0 0 0 0 0 0 0 0 0 0	0 4 0 0 0 15 0 0 0 0 0 0 0 0 0 0 0 0 0 0 0	38 63 0 0 0 86 0 1 2 0 0 0 5 0 24 75 258
Azusa Berkeley Cal Tech Cedars Sinaia Claremont Davis Irvine Law.Livermore Occidental Riverside San Francisco San Diego Santa Barbara Santa Cruz Stanford USC Other Total Sent by Ariel  Requests Filled by Photocopy  Azusa Berkeley Cal Tech Cedars Sinai Claremont Claremont	0 0 0 0 0 0 0 0 0 0 0 0 0 0 0 0 0 0 0	0 0 8 8 0 0 0 0 0 0 0 0 0 0 0 0 0 0 0 0	0 0 7 7 9 9 9 9 9 9 9 9 9 9 9 9 9 9 9 9	4 6 0 0 0 0 8 8 0 0 1 1 0 0 0 0 0 22  Oct-02  1 1 0 0 0 30	3 2 0 0 0 0 0 0 0 0 0 0 0 0 0 0 0 0 0 0	0 1 0 0 0 0 2 0 0 1 1 0 0 0 0 0 0 0 0 0	0 10 0 0 0 0 0 0 0 0 0 0 0 0 0 0 0 0 0	12 3 0 0 0 0 0 5 5 0 0 1 1 0 0 0 0 0 0 0 0 1 1 0 0 0 0	77 10 0 0 0 0 0 0 88 0 0 0 0 0 0 0 0 0 0 0	2 3 3 0 0 0 0 0 3 3 0 0 0 0 0 0 0 0 0 0	10 6 0 0 0 0 0 0 0 0 0 0 0 0 0 0 0 0 0 0	0 4 4 0 0 0 0 0 0 0 0 0 0 0 0 0 0 0 0 0	38 63 0 0 0 86 0 1 2 0 0 2 0 5 5 0 24 75 258  To Date
Azusa Berkeley Cal Tech Cedars Sinai Claremont Davis Irvine Law.Livermore Occidental Riverside San Francisco San Diego Santa Barbara Santa Cruz Stanford USC Other Total Sent by Ariel  Requests Filled by Photocopy  Azusa Berkeley Cal Tech Cedars Sinai Claremont Davis	0 0 0 0 0 0 0 0 0 0 0 0 0 0 0 0 0 0 0	0 0 8 8 0 0 0 0 0 0 0 0 0 0 0 0 0 0 0 0	0 0 7 7 0 0 0 0 0 0 0 0 0 0 0 0 0 0 0 0	4 6 6 0 0 0 0 0 0 0 0 0 0 0 0 0 0 0 0 0	3 2 0 0 0 0 0 0 0 0 0 0 0 0 0 0 0 0 0 0	0 1 0 0 0 0 0 0 0 0 0 0 0 0 0 0 0 0 0 0	0 0 0 0 0 0 0 0 0 0 0 0 0 0 0 0 0 0 0	12 3 0 0 0 0 0 5 5 0 0 0 0 0 0 0 0 0 0 0 0	77 100 0 0 0 0 0 88 0 0 0 0 0 0 0 0 0 0 0	2 3 3 0 0 0 0 0 0 0 0 0 0 0 0 0 0 0 0 0	10 6 6 0 0 0 0 0 0 0 0 0 0 0 0 0 0 0 0 0	0 4 4 0 0 0 0 0 0 0 0 0 0 0 0 0 0 0 0 0	38 63 0 0 0 86 0 1 2 0 0 5 0 24 75 258 To Date
Azusa Berkeley Cal Tech Cedars Sinai Claremont Davis Irvine Law.Livermore Occidental Riverside San Francisco San Diego Santa Barbara Santa Cruz Stanford USC Other Total Sent by Ariel  Requests Filled by Photocopy  Azusa Berkeley Cal Tech Cedars Sinai Claremont Davis Harbor Medical Center	0	0 0 8 8 0 0 0 0 0 0 0 0 0 0 0 0 0 0 0 0	0 0 7 7 0 0 0 0 0 0 0 0 0 0 0 0 0 0 0 0	4 6 0 0 0 0 0 0 0 0 0 0 0 0 0 0 0 0 0 0	3 2 0 0 0 0 0 0 0 0 0 0 0 0 0 0 0 0 0 0	0 1 0 0 0 0 0 0 0 0 0 0 0 0 0 0 0 0 0 0	0 0 0 0 0 0 0 0 0 0 0 0 0 0 0 0 0 0 0	12 3 0 0 0 0 0 1 1 0 0 0 0 0 0 0 0 0 0 0 0	77 100 00 00 00 00 00 00 00 00 00 00 00 00	2 3 3 0 0 0 0 0 0 0 0 0 0 0 0 0 0 0 0 0	100 6 6 0 0 0 0 0 0 0 0 0 0 0 0 0 0 0 0	0 0 0 0 0 0 0 0 0 0 0 0 0 0 0 0 0 0 0	38 63 0 0 0 0 86 0 1 2 0 0 2 0 0 5 0 24 75 258  To Date  5 7 0 0 73 3 3
Azusa Berkeley Cal Tech Cedars Sinai Claremont Davis Irvine Law.Livermore Occidental Riverside San Francisco San Diego Santa Barbara Santa Cruz Stanford USC Other Total Sent by Ariel  Requests Filled by Photocopy  Azusa Berkeley Cal Tech Cedars Sinai Claremont Davis	0	0 0 0 0 0 0 0 0 0 0 0 0 0 0 0 0 0 0 0	0 0 7 7 0 0 0 0 0 0 0 0 0 0 0 0 0 0 0 0	4 6 6 0 0 0 0 0 0 0 0 0 0 0 0 0 0 0 0 0	3 2 0 0 0 0 0 0 0 0 0 0 0 0 0 0 0 0 0 0	0 1 0 0 0 0 0 0 0 0 1 0 0 0 0 0 0 0 0 0	0 0 0 0 0 0 0 0 0 0 0 0 0 0 0 0 0 0 0	12 3 0 0 0 0 0 5 5 0 1 1 0 0 0 0 0 0 0 0 0 0	77 10 0 0 0 0 0 88 8 0 0 0 0 0 0 0 0 0 0 0	2 3 3 0 0 0 0 0 0 0 0 0 0 0 0 0 0 0 0 0	10 6 6 0 0 0 0 0 0 0 0 0 0 0 0 0 0 0 0 0	0 0 0 0 0 0 0 0 0 0 0 0 0 0 0 0 0 0 0	38 63 0 0 0 86 0 1 2 0 0 5 0 24 75 258 To Date
Azusa Berkeley Cal Tech Cedars Sinai Claremont Davis Irvine Law.Livermore Occidental Riverside San Francisco San Diego Santa Barbara Santa Cruz Stanford USC Other Total Sent by Ariel  Requests Filled by Photocopy  Azusa Berkeley Cal Tech Cedars Sinai Claremont Davis Harbor Medical Center Irvine Law.Livermore Los Angeles	0	0 0 8 8 0 0 0 0 0 0 0 0 0 0 0 0 0 0 0 0	0 0 0 0 0 0 0 0 0 0 0 0 0 0 0 0 0 0 0	4 4 6 6 0 0 0 0 0 0 0 0 0 0 0 0 0 0 0 0	3 2 0 0 0 0 0 0 0 0 0 0 0 0 0 0 0 0 0 0	0 1 0 0 0 0 0 0 0 0 0 0 0 0 0 0 0 0 0 0	0 0 0 0 0 0 0 0 0 0 0 0 0 0 0 0 0 0 0	12 3 0 0 0 0 0 0 5 5 0 0 1 1 0 0 0 0 0 0 0 0	77 10 0 0 0 0 0 0 88 0 0 0 0 0 0 0 0 0 0 0	2 3 3 0 0 0 0 0 0 0 0 0 0 0 0 0 0 0 0 0	10 6 0 0 0 0 0 0 0 0 0 0 0 0 0 0 0 0 0 0	0 4 4 0 0 0 0 0 0 0 0 0 0 0 0 0 0 0 0 0	38 63 0 0 0 86 0 1 2 0 0 2 0 5 5 0 24 75 258  To Date  7 0 0 73 3 0 0 3 3 62
Azusa Berkeley Cal Tech Cedars Sinai Claremont Davis Irvine Law.Livermore Occidental Riverside San Francisco San Diego Santa Barbara Santa Cruz Stanford USC Other Total Sent by Ariel  Requests Filled by Photocopy  Azusa Berkeley Cal Tech Cedars Sinai Claremont Davis Harbor Medical Center Irvine Law.Livermore Los Angeles	0 0 0 0 0 0 0 0 0 0 0 0 0 0 0 0 0 0 0	00 88 8 00 00 00 00 00 00 00 00 00 00 00	0 0 7 7 0 0 0 0 0 0 0 0 0 0 0 0 0 0 0 0	4 6 6 0 0 0 0 0 0 0 0 0 0 0 0 0 0 0 0 0	3 2 0 0 0 0 0 0 0 0 0 0 0 0 0 0 0 0 0 0	0 1 0 0 0 0 0 0 0 0 0 0 0 0 0 0 0 0 0 0	0 0 0 0 0 0 0 0 0 0 0 0 0 0 0 0 0 0 0	12 3 0 0 0 0 0 1 1 0 0 0 0 0 0 0 0 0 0 0 0	77 100 0 0 0 0 0 0 0 0 0 0 0 0 0 0 0 0 0	2 3 3 0 0 0 0 0 0 0 0 0 0 0 0 0 0 0 0 0	100 66 00 00 00 00 00 00 00 00 00 00 00 0	0 4 4 0 0 0 0 0 0 0 0 0 0 0 0 0 0 0 0 0	38 63 0 0 0 0 86 0 1 2 0 0 0 5 0 24 75 258 To Date  5 7 0 0 73 3 0 0 0 3 62
Azusa Berkeley Cal Tech Cedars Sinai Claremont Davis Irvine Law.Livermore Occidental Riverside San Francisco San Diego Santa Barbara Santa Cruz Stanford USC Other Total Sent by Ariel  Requests Filled by Photocopy  Azusa Berkeley Cal Tech Cedars Sinai Claremont Davis Harbor Medical Center Irvine Law.Livermore Law.Levermore Los Angeles Loyola Riverside	0	0 0 0 0 0 0 0 0 0 0 0 0 0 0 0 0 0 0 0	00 77 00 00 00 00 00 00 00 00 00 00 00 0	4 6 0 0 0 0 0 0 0 0 0 0 0 0 0 0 0 0 0 0	3 2 0 0 0 0 0 0 0 0 0 0 0 0 0 0 0 0 0 0	0 1 0 0 0 0 0 0 0 0 0 0 0 0 0 0 0 0 0 0	0 0 0 0 0 0 0 0 0 0 0 0 0 0 0 0 0 0 0	12 3 0 0 0 0 0 0 1 1 0 0 0 0 0 0 0 0 0 0 0	77 100 00 00 00 00 00 00 00 00 00 00 00 00	2 3 3 0 0 0 0 0 0 0 0 0 0 0 0 0 0 0 0 0	100 66 00 00 00 00 00 00 00 00 00 00 00 0	0 4 4 0 0 0 0 0 0 0 0 0 0 0 0 0 0 0 0 0	38 63 0 0 0 0 86 0 1 2 0 0 0 2 0 0 5 0 24 75 258  To Date  5 7 0 0 0 3 3 62 1 4
Azusa Berkeley Cal Tech Cedars Sinai Claremont Davis Irvine Law.Livermore Occidental Riverside San Francisco San Diego Santa Barbara Santa Cruz Stanford USC Other Total Sent by Ariel  Requests Filled by Photocopy  Azusa Berkeley Cal Tech Cedars Sinai Claremont Davis Harbor Medical Center Irvine Law.Livermore Los Angeles	0	0 0 8 8 0 0 0 0 0 0 0 0 0 0 0 0 0 0 0 0	0 0 0 0 0 0 0 0 0 0 0 0 0 0 0 0 0 0 0	4 6 6 0 0 0 0 0 0 0 0 0 0 0 0 0 0 0 0 0	3 2 0 0 0 0 0 0 0 0 0 0 0 0 0 0 0 0 0 0	0 1 0 0 0 0 0 0 0 0 0 0 0 0 0 0 0 0 0 0	0 0 0 0 0 0 0 0 0 0 0 0 0 0 0 0 0 0 0	12 3 0 0 0 0 0 0 1 1 0 0 0 0 0 0 0 0 0 0 0	77 100 00 00 00 00 88 00 00 00 00 00 00 00 0	2 3 3 0 0 0 0 0 0 0 0 0 0 0 0 0 0 0 0 0	100 66 00 00 00 00 00 00 00 00 00 00 00 0	0 4 4 0 0 0 0 0 0 0 0 0 0 0 0 0 0 0 0 0	38 63 0 0 0 0 86 0 1 2 0 0 0 5 0 24 75 258 To Date  5 7 0 0 73 3 0 0 0 3 62
Azusa Berkeley Cal Tech Cedars Sinai Claremont Davis Irvine Law.Livermore Occidental Riverside San Francisco San Diego Santa Barbara Santa Cruz Stanford USC Other Total Sent by Ariel  Requests Filled by Photocopy  Azusa Berkeley Cal Tech Cedars Sinai Claremont Davis Harbor Medical Center Irvine Law.Livermore Los Angeles Loyola Riverside San Francisco San Diego	0	0 0 0 0 0 0 0 0 0 0 0 0 0 0 0 0 0 0 0	0 0 0 0 0 0 0 0 0 0 0 0 0 0 0 0 0 0 0	4 4 6 6 0 0 0 0 0 0 0 0 0 0 0 0 0 0 0 0	3 2 0 0 0 0 0 0 0 0 0 0 0 0 0 0 0 0 0 0	0 0 0 0 0 0 0 0 0 0 0 0 0 0 0 0 0 0 0	0 0 0 0 0 0 0 0 0 0 0 0 0 0 0 0 0 0 0	12 3 0 0 0 0 0 0 1 1 0 0 0 0 0 0 0 0 0 0 0	77 100 0 0 0 0 0 0 0 0 0 0 0 0 0 0 0 0 0	2 3 3 0 0 0 0 0 0 0 0 0 0 0 0 0 0 0 0 0	100 6 6 0 0 0 0 0 0 0 0 0 0 0 0 0 0 0 0	0 0 0 0 0 0 0 0 0 0 0 0 0 0 0 0 0 0 0	38 63 0 0 0 0 86 0 1 2 0 0 5 0 24 75 258  To Date  5 7 0 0 73 3 0 0 0 3 62 1 4 4 2 1 3 3
Azusa Berkeley Cal Tech Cedars Sinai Claremont Davis Irvine Law.Livermore Occidental Riverside San Francisco San Diego Santa Barbara Santa Cruz Stanford USC Other Total Sent by Ariel  Requests Filled by Photocopy  Azusa Berkeley Cal Tech Cedars Sinai Claremont Davis Harbor Medical Center Irvine Law.Livermore Los Angeles Loyola Riverside San Francisco San Diego Santa Barbara Santa Cruz	0 0 0 0 0 0 0 0 0 0 0 0 0 0 0 0 0 0 0	00 00 00 00 00 00 00 00 00 00 00 00 00	0 0 7 7 0 0 0 0 0 0 0 0 0 0 0 0 0 0 0 0	4 4 6 6 0 0 0 0 0 0 0 0 0 0 0 0 0 0 0 0	3 2 0 0 0 0 0 0 0 0 0 0 0 0 0 0 0 0 0 0	0 1 0 0 0 0 0 0 0 0 0 0 0 0 0 0 0 0 0 0	0 0 0 0 0 0 0 0 0 0 0 0 0 0 0 0 0 0 0	12 3 0 0 0 0 0 0 1 1 0 0 0 0 0 0 0 0 0 0 0	77 100 0 0 0 0 0 0 0 0 0 0 0 0 0 0 0 0 0	2 3 3 0 0 0 0 0 0 0 0 0 0 0 0 0 0 0 0 0	100 6 6 0 0 0 0 0 0 0 0 0 0 0 0 0 0 0 0	0 0 0 0 0 0 0 0 0 0 0 0 0 0 0 0 0 0 0	38 63 0 0 0 0 86 0 1 1 2 0 0 0 2 0 0 0 5 0 0 24 75 258 To Date  5 7 0 0 73 3 0 0 0 3 62 1 4 4 2 1 3 3 2
Azusa Berkeley Cal Tech Cedars Sinai Claremont Davis Irvine Law.Livermore Occidental Riverside San Francisco San Diego Santa Barbara Santa Cruz Stanford USC Other Total Sent by Ariel  Requests Filled by Photocopy  Azusa Berkeley Cal Tech Cedars Sinai Claremont Davis Harbor Medical Center Irvine Law.Livermore Los Angeles Loyola Riverside San Francisco San Diego	0	00 88 8 00 00 00 00 00 00 00 00 00 00 00	0 0 0 0 0 0 0 0 0 0 0 0 0 0 0 0 0 0 0	4 4 6 6 0 0 0 0 0 0 0 0 0 0 0 0 0 0 0 0	3 2 0 0 0 0 0 0 0 0 0 0 0 0 0 0 0 0 0 0	0 1 0 0 0 0 0 0 0 0 0 0 0 0 0 0 0 0 0 0	0 0 0 0 0 0 0 0 0 0 0 0 0 0 0 0 0 0 0	12 3 0 0 0 0 0 0 0 1 1 0 0 0 0 0 0 0 0 0 0	77 100 00 00 00 00 00 00 00 00 00 00 00 00	2 3 3 0 0 0 0 0 0 0 0 0 0 0 0 0 0 0 0 0	100 6 6 0 0 0 0 0 0 0 0 0 0 0 0 0 0 0 0	0 0 0 0 0 0 0 0 0 0 0 0 0 0 0 0 0 0 0	38 63 0 0 0 0 86 0 1 2 0 0 5 0 24 75 258  To Date  5 7 0 0 73 3 0 0 0 3 62 1 4 4 2 1 3 3
Azusa Berkeley Cal Tech Cedars Sinai Claremont Davis Irvine Law.Livermore Occidental Riverside San Francisco San Diego Santa Barbara Santa Cruz Stanford USC Other Total Sent by Ariel  Requests Filled by Photocopy  Azusa Berkeley Cal Tech Cedars Sinai Claremont Davis Harbor Medical Center Irvine Law.Livermore Los Angeles Loyola Riverside San Francisco San Diego Santa Barbara Santa Cruz Stanford USC Other Total Sent by Ariel	0	0 0 0 0 0 0 0 0 0 0 0 0 0 0 0 0 0 0 0	0 0 0 0 0 0 0 0 0 0 0 0 0 0 0 0 0 0 0	4   6   6   0   0   0   1   1   0   0   0   0   0	3 2 0 0 0 0 0 0 0 0 0 0 0 0 0 0 0 0 0 0	0	0 0 0 0 0 0 0 0 0 0 0 0 0 0 0 0 0 0 0	12 3 0 0 0 0 0 0 0 0 0 0 0 0 0 0 0 0 0 0	77 100 0 0 0 0 0 0 0 0 0 0 0 0 0 0 0 0 0	2 3 3 0 0 0 0 0 0 0 0 0 0 0 0 0 0 0 0 0	100 6 6 0 0 0 0 0 0 0 0 0 0 0 0 0 0 0 0	0 0 0 0 0 0 0 0 0 0 0 0 0 0 0 0 0 0 0	38 63 0 0 0 0 86 0 1 2 0 0 5 0 0 5 0 0 24 75 258  To Date  7 0 0 0 3 3 0 0 4 4 2 1 4 2 1 1 3 3 2 2 3 1 1 0 0
Azusa Berkeley Cal Tech Cedars Sinai Claremont Davis Irvine Law.Livermore Occidental Riverside San Francisco San Diego Santa Barbara Santa Cruz Stanford USC Other Total Sent by Ariel  Requests Filled by Photocopy  Requests Filled by Photocopy  Azusa Berkeley Cal Tech Cedars Sinai Claremont Davis Harbor Medical Center Irvine Law.Livermore Los Angeles Loyola Riverside San Francisco San Diego Santa Barbara Santa Cruz Stanford USC	0	00 00 00 00 00 00 00 00 00 00 00 00 00	0 0 0 0 0 0 0 0 0 0 0 0 0 0 0 0 0 0 0	4 4 6 6 0 0 0 0 0 0 0 0 0 0 0 0 0 0 0 0	3 2 0 0 0 0 0 0 0 0 0 0 0 0 0 0 0 0 0 0	0 0 0 0 0 0 0 0 0 0 0 0 0 0 0 0 0 0 0	0 0 0 0 0 0 0 0 0 0 0 0 0 0 0 0 0 0 0	12 3 0 0 0 0 0 0 0 1 0 0 0 0 0 0 0 0 0 0 0	77 100 0 0 0 0 0 0 0 0 0 0 0 0 0 0 0 0 0	2 3 3 0 0 0 0 0 0 0 0 0 0 0 0 0 0 0 0 0	100 6 6 0 0 0 0 0 0 0 0 0 0 0 0 0 0 0 0	0 0 0 0 0 0 0 0 0 0 0 0 0 0 0 0 0 0 0	38 63 0 0 0 0 86 0 1 2 0 0 5 0 0 5 0 24 75 258  To Date  7 0 0 0 3 3 62 1 4 4 2 1 1 3 2 2 3 1 0 0 31

### SRLF On-Site User Profile

July 2002 through June 2003

	USER CATEGORY	# USER VISITS
Faculty Users 9%	UC Berkeley UC Irvine UC Irvine Post-Doc Fellows UC Los Angeles UCLA Post-Doctoral Fellows UC Santa Barbara	1 5 1 192 23 2
Graduate Users 12%	UC Berkeley UC Davis UC Irvine UC Los Angeles UC Santa Barbara UC San Diego	5 2 1 291 6 1
Undergraduate Users	UC Berkeley	5
20%	UC Irvine UC Los Angeles	1 494
20,70	UC Riverside UC Santa Cruz	1 2
Staff & Extension Users	UCLA Extension	18
3%	UCLA Staff/Personnel UCR Staff/Personnel	52 2
Off-Campus Users 56%	Non-UC Academic Non-UC Graduate Non-UC Undergraduate UCLA Alumni UCLA Visiting Scholar Other UC Alumni Friends of the UCLA library General Public, Level 5 General Public, Level 10 General Public, Level 20 Information Brokers/Library Services Reference Without Library Card  Total User Visits	30 51 16 162 3 21 49 109 5 4 633 55 239